



## CSUB10NCE & CSUB10N Composer Collection

Bass is a necessity for any home theater or dedicated listening area. Back in the 1980s, our team dreamed up a clutter-free solution for delivering the big and powerful experience of box subwoofers. Building an in-wall subwoofer poses many challenges to engineers seeking to circumvent physics in a category that is predominately concerned with larger size and more power. Our team has spent more time than any other refining the art and science of the in-wall subwoofer.



CSUB10NCE

#### Low Down Aluminum

We use high-grade aluminum everywhere we can due to it's highly efficient thermal conductivity properties, sturdiness from vibration, ease of installation, and space maximizing density. Aluminum has proven to be twelve times stiffer than traditional fiber board (MDF) producing a crisp rattle free experience.

#### Anti-Vibration Control

In order to rid the in-wall subwoofer of disruptive vibrations, the cabinets are lined with shock-absorbent foam that makes the Composer In-Wall subs capable of taking in up to 500-Watts of power unfazed. The resulting bass is louder with preserved fidelity and smooth clarity.



CSUB10N

#### Taking the Heat

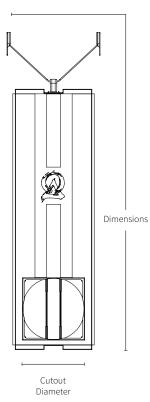
Origin In-Wall Subwoofers are marked with an aluminum faceplate that acts as a heat-sink with superb thermal conductivity, dissipating obstructively hot temperatures and allowing for the woofer cone to complete it's excursion with maximum linearity.

### Higher Perforation & Lower Visibility

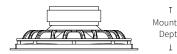
Our fully paintable grilles carry a distinctively high perforation pattern that is remarkably smaller than traditional in-wall speaker grilles, enabling them to blend into virtually any environment.

# Specifications

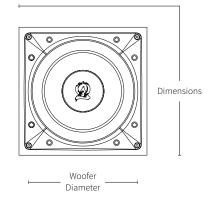
Model	CSUB10NCE	CSUB10N
Part Number	CSUB1000NCE	CSUB1000N
Woofer Cone	-	Aluminum
Woofer Dimensions	-	10" (250mm)
Frequency Response	-	30Hz - 250Hz
Power Handling	-	10 - 500 Watts
Dimensions	3.46 x 13 x 44.09" (88 x 330 x 1120mm)	3.46 x 13 x 44.09" (88 x 330 x 1120mm)
Grille Dimensions	-	11.7 x 11.7" (298 x 298mm)
Cutout Dimensions	10.55 x 10.55" (268 x 268mm)	10.55 x 10.55" (268 x 268mm)
Mounting Depth	3.46" (88mm)	3.46" (88mm)



Ĩ. Mounting Depth



Mounting Depth  $\bot$ 



\*Not to Scale